

DISTINCTION DOORS



CONTENTS

Colour Palette	04-05
Why us?	06-07
nxt-gen	08-23
Elegance Arch	26-27
Rustic Renown Collection	28-33
Solid Doors	34-35
NEW 3 Quarter Lite	36-37
Stable Doors	38-39
Quarter Glazed Doors	40-41
Infinity Collection	42-45
Venture Collection	46-49
Esprit	50-59
Little Extras Care & Maintenance	60-61
Full Door Range & Colour Guide	62-65
Higher Spec As Standard	66-67

Design your bespoke door with our door-designer platform at: https://www.framexpress. co.uk/composite-doors/ composite-door-designer/



Please note,

door and glass colours shown should be used for guidance only as the limitations in photographic and printing processes may mean that colours of products vary from those illustrated









choosing your new front door. To complement your home our low-maintenance colour finish is designed to stay looking good year after year, both on the inside and outside. Our range of colours, styles and glass options will make your door truly unique.



For full colour availability per door style, see the Full Door Range & Colour Guide page. Any RAL/BS colour has an extended lead time and extra charges will apply.

Important note: due to the nature of the process together with the different materials/substrates relative to the door skins, glazing cassettes, door frame and Renolit foil film then colour shade and gloss level variation will inevitably occur from one another. If you are matching the door to a Renolit foil film frame, variation may occur and we cannot be held responsible if the colours do not match. If you are unsure about a colour match, please request a physical swatch sample from your supplier.



UNPARALLELED SECURITY

Our GRP composite doors offer enhanced security thanks to its rigid polymer sub-frame, high density insulated foam core and high impact resistant GRP skin.

STUNNING AESTHETICS

The woodgrain finish on our doors is developed from oak tree grain. You'll also find the same woodgrain effect and moulding design on the slim glazing cassette, giving a seamless and authentic finish.

LOW MAINTENANCE

Everything about our GRP composite door is designed to be easy to maintain - simply wipe clean with warm soapy water.

▲ THERMAL EFFICIENCY

The rising cost of energy bills and the impact on the environment means we all want to keep our consumption to a minimum. When compared to a solid timber core composite door (48mm) and a timber panelled door (44mm), calculations prove that our composite door is 50% more thermally efficient than the alternatives.

(1) SUPERB SOUND INSULATION

With a weighted noise reduction of 31 decibels it means you can be sure your new door will keep outside noise to a minimum.

EXCEPTIONAL DURABILITY

High impact resistant glass reinforced polyester (GRP) skin that will maintain its pristine appearance.

DECORATIVE GLAZED GLASS

Our glazed, laminated as standard insulated 24mm glass units encapsulate the decorative glazing between two panes of clear glass, protecting it and making it easy to keep clean.

EXCELLENT WEATHERPROOFING

With water resistant polymer composite rails, our doors will keep the weather at bay and will stay looking great for longer.



Official Police Security Initiative

Tried, tested and trusted...

HIGH SECURITY COMPOSITE DOORS

We believe that everyone should feel safe and secure in their home, that is why our products are Secured by Design (SBD) accredited.

Secured by Design is a widely respected and long-established official police security initiative operated by the UK Police Service.

It provides a recognised standard for all security products which can deter and reduce crime, and help people live more safely. Our SBD accredited products** have been rigorously tested by a United Kingdom Accreditation Service (UKAS) accredited independent, third-party certification body and meet the security requirements of the SBD Police Preferred Specification.

For more information, please visit https://www.framexpress.co.uk/secured-by-design/.



Introducing


nxt-gen...

Whilst we feel the choice and quality of our doors are unparalleled; we are constantly striving to raise the bar, to improve our products and to give our customers more.

This can be seen very clearly in this addition to our range. It's called nxt-gen and for a very good reason.

The range features our latest innovation where the flush-fitted innerframe sits level with the moulding to give sleek lines and a finish which is unsurpassed.

Symmetry and balance are also very much key elements as we want you to look at your door and feel it is perfect in every way.



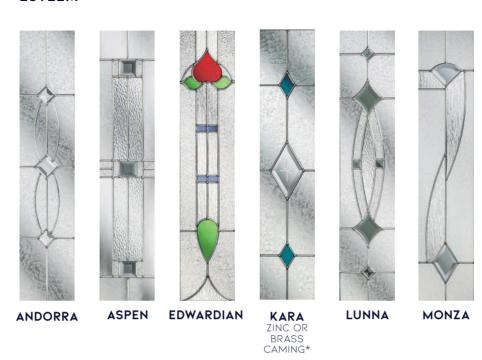


What makes our nxt-gen door exceptional?

- Incomparable security features
- Remarkable durability
- Low maintenance
- Excellent weatherproofing
- Superb sound insulation
- Stunning aesthetics
- Excellent thermal efficiency



ESTEEM















CHATSWORTH SCOTIA **PALMA**

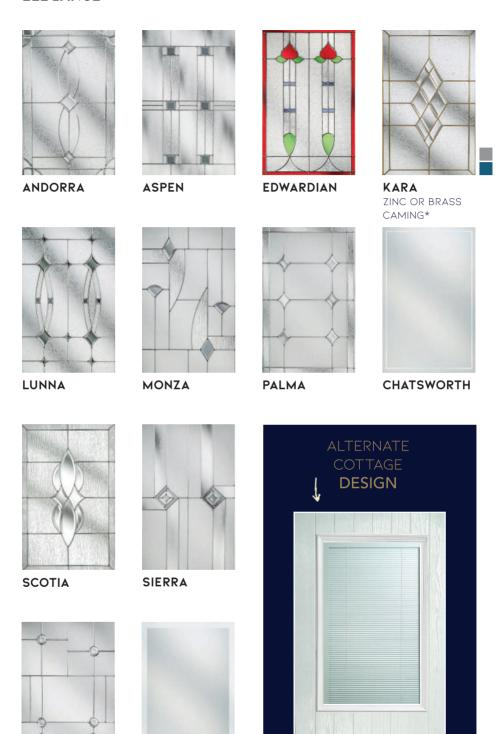
TRIESTE WENTWORTH



^{*} Kara Colour available in Zinc only.



ELEGANCE

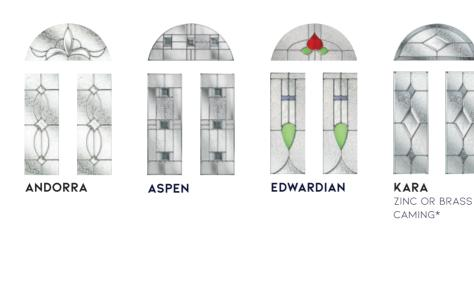


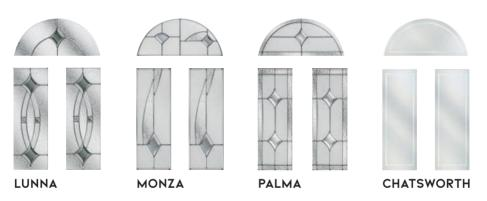
TRIESTE WENTWORTH Team the RE05 with a Mini Blind to create the perfect back door.**

^{*} Kara Colour available in Zinc only.



ECLAT







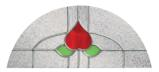
^{*} Kara Colour available in Zinc only.



ECLAT ARCH



ANDORRA



EDWARDIAN



LUNNA



PALMA



SCOTIA



TRIESTE



ASPEN



KARA ZINC OR BRASS CAMING*



MONZA



CHATSWORTH



SIERRA



WENTWORTH



^{*} Kara Colour available in Zinc only.



CLASSICAL HALF GLAZED



^{*} Kara Colour available in Zinc only.



CLASSICAL



ANDORRA



ASPEN



EDWARDIAN



KARA ZINC OR BRASS CAMING*



LUNNA



MONZA



PALMA



CHATSWORTH



SCOTIA



SIERRA



TRIESTE



WENTWORTH



^{*} Kara Colour available in Zinc only.



CRAFTSMAN



CHATSWORTH



WENTWORTH



EDWARDIAN



KARA BRASS



MONZA



PALMA



ASPEN

Available in White, Distinction Anthracite Grey & Bespoke colours only. Kara Zinc or Colour not available.



SIGNATURE DOORS

Our Signature doors feature our projected glazing cassette.





IN THE RANGE;

ELEGANCE ARCH • RUSTIC
RENOWN • SOLID • 3 QUARTER
LITE • STABLE • QUARTER
GLAZED • ESPRIT • INFINITY
COLLECTION

With over 4 million

Distinction doors sold to date, our doors are the

best you can buy!

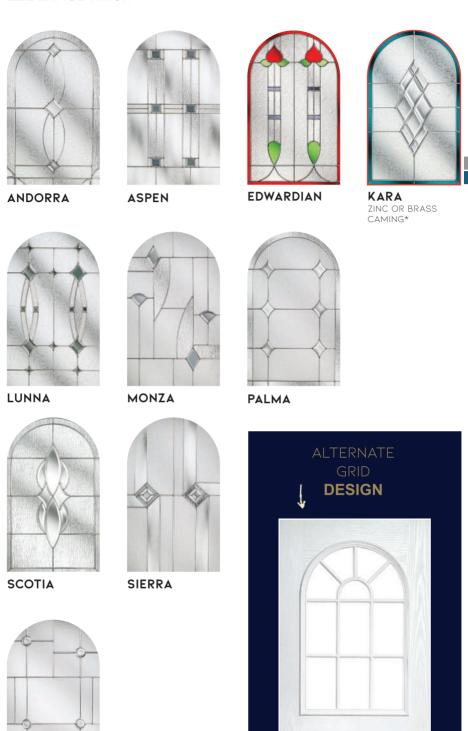


What makes our door exceptional?

- INCOMPARABLE SECURITY FEATURES
- REMARKABLE DURABILITY
- LOW MAINTENANCE
- EXCELLENT WEATHER PROOFING
- SUPERB SOUND INSULATION
- STUNNING AESTHETICS
- EXCELLENT THERMAL EFFICIENCY



ELEGANCE ARCH



TRIESTE

^{*} Kara Colour available in Zinc only.



RUSTIC RENOWN



ANDORRA



ASPEN



EDWARDIAN



KARA ZINC OR BRASS CAMING*



LUNNA



MONZA



PALMA



SCOTIA



SIERRA



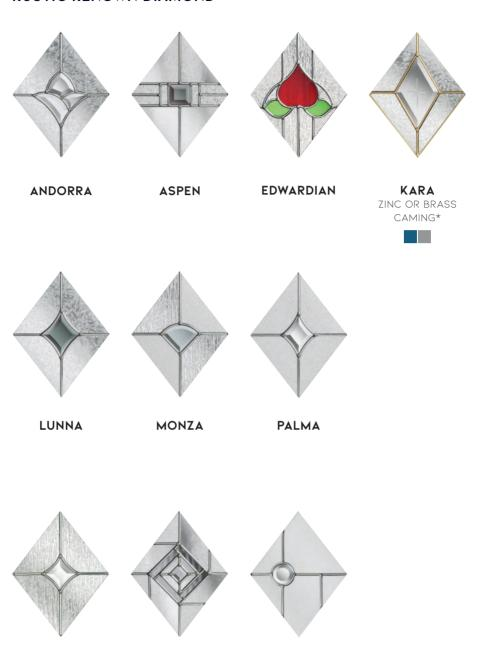
TRIESTE



^{*} Kara Colour available in Zinc only.



RUSTIC RENOWN DIAMOND





TRIESTE

SIERRA

SCOTIA

^{*} Kara Colour available in Zinc only.



RUSTIC RENOWN TOP



ANDORRA



ASPEN



LUNNA



KARA ZINC OR BRASS CAMING*



PALMA



SCOTIA



SIERRA



TRIESTE



CHATSWORTH



WORKSWORTH

^{*} Kara Colour available in Zinc only.



SOLID DOORS



6 PANEL



COTTAGE



RETAIL COTTAGE




4 PANEL NEW ENGLAND



FLUSH

AVAILABLE IN WHITE, BLACK AND ANTHRACITE GREY. BESPOKE COLOURS AVAILABLE ON REQUEST.



NEW 3 QUARTER LITE

The 3 Quarter Lite features a beautiful large glazing aperture making it a truly unique front door option.



KARA ZINC



MONZA



Kara Brass or Colour not available

What makes our door exceptional?

- INCOMPARABLE SECURITY FEATURES
- REMARKABLE DURABILITY
- LOW MAINTENANCE
- EXCELLENT WEATHER PROOFING
- SUPERB SOUND INSULATION
- STUNNING AESTHETICS
- EXCELLENT THERMAL EFFICIENCY



STABLE DOORS

STABLE DOORS



The Diamond glazing panel adds elegance to this traditional design.

Visit page 31 for glass options.



A door style that combines style and practicality, whilst giving your front or back door a look of real class.

Visit page 29 for glass options.



A small glazing panel to give privacy, which can be opened up to create a large aperture - giving the best of both worlds.

Visit page 33 for glass options.



Our latest stable door style features a larger aperture. It's the perfect choice teamed with the Mini Blind.

See page 41 for glass options.

- The perfect choice for a back door
- · Increases natural light and ventilation
- Choose different colour options for the inside and outside of your stable door
- Constructed to provide stability, security, and weather protection



^{*} Right hand mechanism only when viewed from the inside
Colours shown should be used for guidance only as the limitations in the printing process may mean that colours vary from those illustrated



QUARTER GLAZED DOORS



NEW ENGLAND QUARTER



ESC39



RR17



EDWARDIAN



KARA ZINC



MINI BLIND*



CLEAR



DD-COTS



DD-STIP

YOU CAN CHOOSE A DIFFERENT COLOUR FOR THE INTERNAL AND EXTERNAL SIDE OF YOUR DOOR*

^{*} Right hand mechanism only when viewed from the inside. *Charges may apply. Kara Brass or Colour not available.



INFINITY COLLECTION

Our Infinity Collection is an addition to our already popular contemporary Esprit range. These on-trend grooved door styles will make a statement on your home.



GD02
LEFT/CENTRE/RIGHT AVAILABLE



GD03



GD04 LEFT/RIGHT AVAILABLE



LEFT/RIGHT AVAILABLE




more glass designs on page 33



LEFT/CENTRE/RIGHT AVAILABLE

43



FIND MORE glass options


at framexpress.co.uk/composite-doors/composite-door-designer



GD07



GD09 LEFT/CENTRE/RIGHT AVAILABLE






GD10 LEFT/CENTRE/RIGHT AVAILABLE



more glass designs on page 11



VENTURE COLLECTION

The new Venture Collection is available.


The smooth, steel effect contemporary cassettes bring modern and continental flair.




CO6 LEFT, CENTRE AND RIGHT AVAILABLE




GD10 LEFT, CENTRE AND RIGHT AVAILABLE



GD09 LEFT, CENTRE AND RIGHT AVAILABLE



You can see more decorative glass options on our door designer - https://www.framexpress.co.uk/composite-doors/composite-door-designer/



VENTURE COLLECTION

The smooth, steel effect contemporary cassettes bring modern and continental flair.



C09 LEFT, CENTRE AND RIGHT AVAILABLE



GD08 LEFT, CENTRE AND RIGHT AVAILABLE



C23 LEFT, CENTRE AND RIGHT AVAILABLE



ASPEN



ANDORRA



EDWARDIAN













LUNNA



MONZA











PALMA



WENTWORTH


*KARA COLOUR AVAILABLE IN ZINC ONLY

You can see more decorative glass options on our door designer https://www.framexpress.co.uk/composite-doors/composite-door-designer/



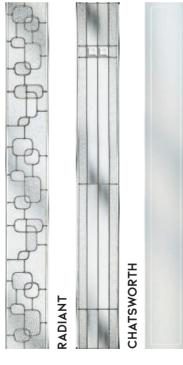


C09 LEFT/CENTRE/RIGHT COTTAGE DESIGN AVAILABLE (REC09)









WETNWORTH

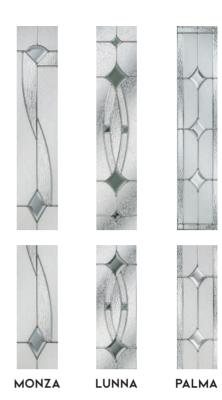
C12

LEFT/CENTRE/RIGHT. LETTERPLATE ONLY AVAILABLE WITH A DOOR HEIGHT OF 1943MM OR ABOVE.

CANVAS



C06 LEFT/CENTRE/RIGHT AVAILABLE





C16 LEFT/CENTRE/RIGHT AVAILABLE



You can see more decorative glass options on our door designer - https://www.framexpress.co.uk/composite-doors/composite-door-designer/



C18 LEFT/CENTRE/RIGHT AVAILABLE



KARA ZINC OR BRASS

CAMING*



MONZA



ASPEN



LUNNA



TRIESTE



C23 LEFT/CENTRE/RIGHT AVAILABLE


















TRIESTE

You can see more decorative glass options on our door designer https://www.framexpress.co.uk/composite-doors/composite-door-designer/





C17
LEFT/CENTRE/RIGHT AVAILABLE


















You can see more decorative glass options on our door designer - https://www.framexpress.co.uk/composite-doors/composite-door-designer/





C25



ANDORRA

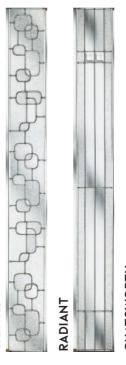




RR09 Left/centre/right












RR11 LEFT/CENTRE/RIGHT











Speak to your supplier for more information!

Care and Maintenance

Your Framexpress GRP composite door has been designed to be easy to maintain.

To keep your door clean, prolong the life of the surface finish and protect your warranty, we recommend you wash it regularly using warm soapy water (washing up liquid is ideal) and a soft, lint-free cloth. If you live in a coastal area, in a heavily industrialised area or near a main road, you may need to clean your door more frequently.

It is important that you DO NOT use any of the following on your door:

- · Abrasive cleaners or scouring pads
- Any type of bleach or solvent (e.g. white spirit, methylated spirit, cellulose thinners, acetone or nail varnish remover)
- Any type of adhesives or tack for providing temporary protection or fixing of seasonal or other decorations etc.
- · High pressure or steam cleaners

Door Construction

Every Framexpress GRP composite door is manufactured to the highest of standards to ensure it is strong, durable and secure. We have sold over four million doors to date, evidence of the quality and exacting specification we demand.

The door has a perimeter sub-frame of a solid, water-resistant polymer material, which is reinforced with Laminated Veneered Lumber (LVL). A thermoset GRP skin is bonded to this sub-frame and the core of the door is then filled with high density, 100% CFC-free polyurethane foam. Water resistant polymer composite rails protect the core from damage or water absorption and the high impact resistant thermoset GRP skin keeps your door looking great for longer!

The door's core is what makes it so thermally efficient and so good at reducing sound. In fact, it is the most thermally efficient door on the market, increasing your home's energy efficiency and saving you money on your energy bills.

Technical Figures

A Framexpress GRP composite door has a wealth of facts and figures that prove its quality. The door:

- Reduces outdoor noise by an average of 31dB
- Achieves Global Warming Potential (GWP) score of less than 5
- Achieves Ozone Depletion Potential (ODP) score of zero

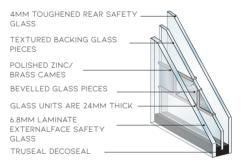
Energy Efficiency

Doors were tested at the University of Salford's Energy House. This represents a typical Salford 1919 terraced house and its construction represents 21% of the UK's current housing stock.

The house has been reconstructed in a fully environmentally controllable chamber, in which climatic conditions can be maintained, varied, repeated and patterns monitored. For the test, the inside temperature of the Energy House was 25°C with an exterior temperature of 5°C.

Decorative Glass

Construction example;



Features and benefits:

- Decorative triple glazing
- 24mm glass units for standard doors
- Protected from dust and weathering, easy to clean and stays looking good for longer
- · Tested and CE marked
- 6.8mm glass laminated as standard
- · Glass patterns may vary
- Slight bubbles, lines and surface imperfections are all characteristics of glass. They are not to be considered as defects as they add character to decorative glass.

















CL01 6 Panel



nxt-gen CL03 Classical Half Glazed nxt-gen CL02 Classica












































































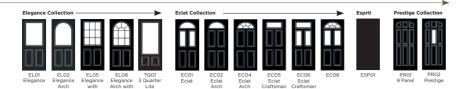




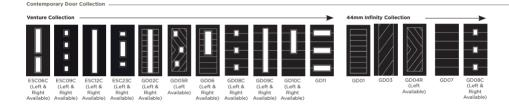





ESC19C (Left & Right Available)







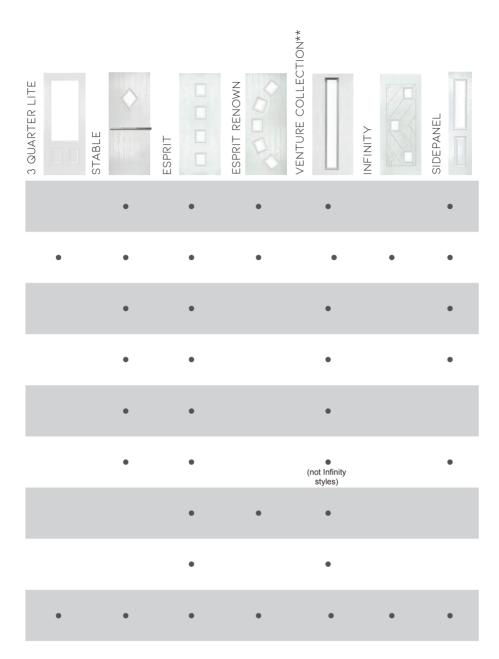


Colour Guide

	SIGNATURE	* X Z Z Z Z Z Z Z Z Z Z Z Z Z Z Z Z Z Z	COTTAGE	RUSTIC RENOWN
Black	•	•	•	•
White	•	*	•	•
Red	•	•		•
Blue	•	•		•
Green	•	•		
Stains (GOLD OAK AND ROSEWOOD)	•			•
Distinction Anthracite Grey	•	*		•
Distinction Chartwell	•	•		•
Bespoke	•	*	•	•

^{*}nxt-gen Craftsman available in White, Distinction Anthracite Grey and Bespoke only
**Venture doors could have standard colours on the inside if they pick a standard door colour
or stain. Cassette can have one steel effect colour only on the internal and external face, not
available in stains on infinity doors (only Esprit).







ROSEWOOD



DISTINCTION ANTHRACITE GREY



DISTINCTION CHARTWELL



BESPOKE (SEE PAGE 4 FOR FULL RANGE)



HIGHER SPEC AS STANDARD

- 17% MORE EFFICIENT THAN TIMBER-CORE DOORS
- 2 SBD COMPLIANT
- 3 INGENIOUS DUPLEX MULTIPOINT LOCK
- 4 3* DIAMOND CYLINDER
- 5 £5K BREAK-IN GUARANTEE
- 6 DOC L COMPLIANT
- PART M COMPLIANT
 (WITH LOW THRESHOLD OPTION)
- 8 RANGE OF DECORATIVE GLASS OPTIONS
- 9 24MM THICK UNITS
- HANDLES IN A RANGE OF COLOURS & FINISHES
- LETTERPLATES, SPYHOLES,
 NUMERALS & KNOCKERS IN A
 RANGE OF COLOURS & FINISHES











DISTINCTION DOORS

NXT-GEN PATENT APPROVED. DOOR AND GLASS COLOURS SHOWN IN THIS BROCHURE SHOULD BE USED FOR GUIDANCE ONLY AS THE LIMITATIONS IN PHOTOGRAPHIC AND PRINTING PROCESSES MAY MEAN THAT COLOURS OF PRODUCTS VARY FROM THOSE ILLUSTRATED. ALL DOORS ARE PROVIDED WITH WHITE INTERNAL SKINS. AS STANDARD. BESPOKE COLOURED DOORS CAN BE PAINTED ON ONE OR BOTH SIDES.

ALL INFORMATION IN THIS PUBLICATION IS PROVIDED FOR GUIDANCE ONLY AND IS GIVEN IN GOOD FAITH, DISTINCTION DOORS RESERVE THE RIGHT TO ALTER SPECIFICATIONS WITHOUT PRIOR NOTICE. REPRODUCTION OF THIS BROCHURE IN WHOLE OR PART IS STRICTLY FORBIDDEN WITHOUT PRIOR WRITTEN CONSENT. ALL IMAGES ARE FOR ILLUSTRATION PURPOSES ONLY. PUBLISHED BY DISTINCTION DOORS 2024 V2.

Copyright © Distinction Doors 2024

